Published by:

CHUKA



Knowledge is Wealth (Sapientia divitia est) Akili ni Mali

Correspondence:

Chuka University, Division of Academic, Research & Student Affairs P. O. Box 109-60400, Chuka, Kenya Telephone: +254(0)20-2310512, +254-020-2021721

Email: chukauni.jesar@chuka.ac.ke Website: www.chuka.ac.ke



Chuka University is located near Mt. Kenya in the background

PUBLICATION GUIDELINES

CONTENTS

Cover page	i
Copyright	1
1. Name of the Journal	1
2. Publisher of the Journal	1
3. Sponsor of the Journal	1
4. Scope of the Journal	
5. Subscription	
6. Publication Logistics	
6.1 Publication frequency	
6.2 Editorial Board	
	2
	2
	2
	2
\mathcal{L}	2
	2
ϵ	3
1	3
	3
	3
*	3
	3
1	3
1	3
i &	4
	4
	4
	4
8.4.5. Results and discussion.	4
8.4.6. Tables	4
8.4.7. Figures	5
8.4.8. Illustrations	5
8.4.9. Units	5
8.4.10. Abbreviations	5
8.4.11. References	6
	6
	6
8.6. Other manuscripts	7
	7
\mathcal{C}^{-1}	7
11. Copyright Notice	7
12. Privacy Statement	
·	7
	7
15. Journal Lavout	7

COPYRIGHT © CHUKA UNIVERSITY

All rights reserved. No part of this publication/Journal may be reproduced, transmitted in any form or by any means, electronic or mechanical, including photocopying, recording of any information, storage or retrieval system, without permission from the publisher.

1. NAME OF THE JOURNAL

The name of the Journal is: Journal of Environmental Sustainability Advancement Research (JESAR). The abbreviation of the Journal is: **J. Environ. Sust. Adv. Res.** The acronym for the Journal is JESAR.

2. PUBLISHER OF THE JOURNAL

The publisher for the Journal is Chuka University, Division of Academic, Research & Student Affairs, P. O. Box 109-60400, Chuka, Kenya, Telephone numbers: +254(0)20-2310512, +254-020-2021721, Email: chukauni.jesar@chuka.ac.ke, Website: www.chuka.ac.ke

3. SPONSOR OF THE JOURNAL

The sponsor of the Journal is Chuka University.

4. JOURNAL THE SCOPE

The Journal of Environmental Sustainability Advancement Research (JESAR) is a refereed periodical published in December of each year. It is founded on the premise that the environment encompasses all aspects that impact living things. The Journal accepts a wide range of original, environmental sustainability studies papers derived from agricultural, biological, business, educational, health, social and physical scientific, technological and innovative, basic and applied research investigations for publication to progressively impact society and humanity.

The *Journal of Environmental Sustainability Advancement Research (JESAR)* shall be incorporated into the international networks of scientific journals and abstracted in Current Contents, Agricola, Biosis, as well as other databases. Thus papers published in JESAR shall be integrated into the world body of scientific and artistic literature.

5. SUBSCRIPTION

The subscription per year and sale price per issue shall be as follows:

Destination	Institution	Individual
Kenya	K. Sh. 1,000 (US\$ 10)	K. Sh. 500 (US\$ 5)
Africa	K. Sh. 1,500 (US\$ 15)	K. Sh. 1,000 (US\$ 10)
Rest of World	K. Sh. 2,000 (US\$ 20)	K. Sh. 1,500 (US\$ 15)
All agents	5% discount on all orders 25 ar	nd above

The payments should be sent to Chuka University in favour of the Journal of Environmental Sustainability Advancement Research, C/O Chuka University, Division of Academic, Research & Student Affairs, P. O. Box 109-60400, Chuka, Kenya, Telephone numbers: +254(0)20-2310512, +254-020-2021721, Email: chukauni.jesar@chuka.ac.ke, Website: www.chuka.ac.ke

6. PUBLICATION LOGISTICS

6.1. Publication Frequency

The *Journal of Environmental Sustainability Advancement Research (JESAR)* shall be published annually, one volume per year. The volume will be released in December of each year.

6.2. EDITORIAL BOARD:

6.2.1. Editor-in-Chief

Prof. Dorcas K. Isutsa, Ph.D., C/O Chuka University, P. O. Box 109-60400, Chuka-Kenya

6.2.2. Managing Editor

C/O Chuka University, P. O. Box 109-60400, Chuka-Kenya

6.2.3. Associate Editors:

The following shall be some of the associate editors for the Journal:

Shelmith W. Munyiri, Ph.D.

Moses M. Muraya, Ph.D.

Lemmy M. Muriuki, Ph.D.

Jonathan O. Omolo, Ph.D.

Eric Mwenda G. Elias, Ph.D.

Colomba K. Muriungi, Ph.D.

Stephen K. Wambugu, Ph.D.

Charles O. Ombaka, Ph.D.

Joel Mwangi Gichumbi, Ph.D.

6.2.4. Production Editor & Publishing Manager

C/O Chuka University, P. O. Box 109-60400, Chuka-Kenya

6.2.5. Editorial Advisory Board

The following persons shall constitute the editorial advisory board for the Journal:

Prof. Adipala Ekwamu: Makerere University, Uganda

Prof. Alexander I. Kahi: Egerton University, P. O. Box 536-20115, Egerton

Prof. Anne Nangulu: Moi University, P. O. Box 3900, Eldoret

Prof. Dorcas K. Isutsa: Chuka University, P. O. Box 109-60400, Chuka Prof. Erastus N. Njoka: Chuka University, P. O. Box 109-60400, Chuka

Prof. Francis Wachira: ASARECA, Uganda

Prof. Jackin N. Nanua: Pwani University, P. O. Box 195, Kilifi

Prof. John G. Mwangi: Egerton University, P. O. Box 536-20115, Egerton Prof. Paul Okemo: Kenyatta University, P. O Box 43884-00200, Nairobi Prof. Stanley M. Kagwanja: Chuka University, P. O. Box 109-60400, Chuka

Prof. Stephen K. Wambugu Chuka University, P. O. Box 109-60400, Chuka University, P. O. Box 109-60400, Chuka

Dr. Stephen N. Mugo: CYMMIT, Nairobi & Mexico

6.2.6. Consulting reviewers

Senior scholars within and outside Kenya in various fields covered shall act as peer reviewers of scholarly manuscripts submitted to the Journal.

7. SUBMISSION OF MANUSCRIPTS

7.1. Initial submission

Initially submitted manuscripts should be emailed to: chukauni.jesar@chuka.ac.ke, attention of Editor-in-Chief, Journal of Environmental Sustainability Advancement Research (JESAR), C/O Chuka University, Division of Academic, Research & Student Affairs, P. O. Box 109-60400, Chuka, Kenya. The cover letter should include the corresponding author's full address, telephone/fax numbers, and email address. Once received a manuscript number will be emailed to the corresponding author.

7.2. Final submission

Once the manuscript is accepted for publication, the corrected draft should be emailed as one electronic file with the text, tables, and figures. The final corrected manuscript should be submitted as an e-mail attachment file to: chukauni.jesar@chuka.ac.ke, attention of Editor-in-Chief, Journal of Environmental Sustainability Advancement Research, C/O Chuka University, Division of Academic, Research & Student Affairs, P. O. Box 109-60400, Chuka, Kenya.

8. AUTHOR GUIDELINES

8.1. Scope of Articles

Ideas contained in the papers reflect opinions of authors and not of Chuka University, Journal Editors, or the Advisory Board. As an editorial policy, original unpublished full papers (2000 to 6000 words) in all disciplines related to environmental sustainability advancement through agricultural, biological, business, educational, health, social and physical scientific, technological and innovative basic and applied research investigations that generate new knowledge to advance University teaching and research, as well as stimulate intellectual, economic, cultural, scientific and technological advancement, will be considered for publication in this Journal.

8.2. Language of Publication

The Journal publishes papers in UK English only. Use of complex jargon must be avoided.

8.3. Format of Manuscripts

Manuscripts should be typewritten on one side of plain white A-4 paper, double-spaced, with 2.5 cm margins, left and right justification, one space between paragraphs, and no tab at the beginning of each paragraph. The abstract should appear in one column, whereas the rest of the text should be set in two columns per page. The font type should be Times New Roman and font size should be 12 for the main body text throughout the manuscript. Font size may be slightly reduced in Figures, Illustrations and Tables. Complex mathematical equations must be handwritten for clarity in typesetting.

8.4. Parts of a Research Manuscript

Research manuscripts should preferably range from 2,000 to 6,000 words. Pages should be centrally numbered at the bottom. Each manuscript should contain the following parts:

- Title page
- Abstract
- Introduction
- Materials and Methods
- Results and Discussion, with supportive Tables, Figures/Illustrations, where applicable

- Conclusions and Recommendations
- References

8.4.1. Title Page

The title page should bear the title of the manuscript, followed by authors' names and addresses. The title should be succinct, descriptive of the research reported and not exceed fifteen (15) words. The corresponding author should be indicated with a note.

8.4.2. Abstract

Each research article must have an abstract that is a non-critical informative digest of the contents, conclusions and recommendations of the article. Each manuscript should have an abstract written in a single paragraph of 300 words maximum. Below the abstract, indicate keywords of up to eight for indexing purposes.

8.4.3. Introduction

The introduction should indicate the importance, define the problem, state the hypotheses and objectives, and give a brief survey of the relevant literature. It should follow the abstract after skipping only one space.

8.4.4. Materials and Methods

This section describes the methodology employed to conduct the research and hence it should clearly describe in prose format, not as a list, the individuals/items/materials used, their sources, conditions, research design, and steps or procedures followed in experimentation to enable others adopt or double-check findings.

8.4.5. Results and Discussion

Results support or reject the hypotheses, or answer the questions stated in the introduction. The discussion section interprets the data and draws conclusions, inferences and recommendations for adoption and further research.

8.4.6. Tables

Tables should be used to present material not included in the text or Figures. Tables should be inserted in the text near where they are first mentioned. Tables should be numbered using Arabic numerals (e.g. Table 1) and given specific titles at the top. Tables should not be enclosed in grid lines, but should be given the top, bottom and subheading borders only. Example:

Table 1. Effect of tomato varieties on fecundity and longevity of Tetranychus evansi

Variety	Fecundity (average eggs laid per female)	Average longevity (days)
Cal J	32.0 ^b	7.5 ^b
Onyx	23.0^{c}	7.2 ^b
Roma	23.9°	6.7 ^b
Riogrande	48.6^{a}	8.2 ^b
Money Maker	52.4 ^a	12.8 ^a
Eden F1	31.3 ^b	7.6 ^b
Anna	33.2 ^b	7.4 ^b
Wild type	9.1d	4.8°
Mean	31.94	7.78
SE	1.48	0.34
CV (%)	19.03	13.8

Means within a column followed by the same letter are not significantly different according to Tukey HSD test, P = 0.05. SE = Standard Error. CV = Coefficient of Variation

8.4.7. Figures

Figures must be cited in the text in numerical order and present material that is not included in the text or tables. Figures should be inserted in the text near where they are first mentioned. Figures should be numbered in Arabic numerals (e.g. Figure 1) and carry specific titles at the bottom. Lettering on the Figures must be sharp, large and dark enough to withstand reduction down to 50%. Legends to Figures should be included in the Figure, giving sufficient data to make the Figure comprehendible without reference to the text. Example:

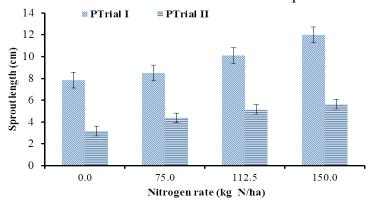


Figure 1: Effect of nitrogen rate on seed potato sprout length at 90 DAS

8.4.8. Illustrations

Illustrations should be in black and white. If colour is necessary, the cost of re-production will be charged to the author(s). Pictures intended to grace the Journal cover must be in colour and submitted as a soft jpeg digital copy and a sharp print. An appropriate scale bar on the Illustration should be used to indicate magnification. Example:





Pate 1. Tomato plants grown in two types of soil: treated with 8% Lippia + 8% Ocimum showing clean healthy roots (A), and not treated (control) showing galls (B)

8.4.9. Units

Units of measure should be metric Standard International (SI) and clearly indicated in the main text, Tables and Figures. Example: kilogramme (kg), metre (m), litre (L), tonne (t), hectare (ha).

8.4.10. Abbreviations

Only standard abbreviations should be used; unusual ones should be given initially in full spelling out followed by the abbreviation in parentheses; thereafter abbreviated.

8.4.11. References

- Only articles or books that have been published or are accepted for publication may be listed in references. Papers presented at conferences or symposia may be listed only if proceedings are published. Unpublished and personal communication material should not be used.
- References must be cited in the text by author and date; e.g. Mukami (1983), Kirumba and Mbogo (2000), or Onyonka et al. (2005) [in case of more than two authors].
- In alphabetised references, journals should be spelled out and references listed as follows:

Journal articles:

-Ekesa, B.N. 2009. Agricultural biodiversity for food and nutrient security: The Kenyan perspective. International Journal of Biodiversity and Conservation, 1(7):208-214.

-Siddiqui, Z.A. and Akhtar, M.S. 2007. Biocontrol of chickpea root-rot disease complex with phosphate-solubilising microorganisms. Journal of Plant Pathology, 89(1): 67-77.

-Oswell, F.N., Rufaro, M.M., Susan, K. and Arnold, B.M. 2007. Indigenous knowledge of the traditional vegetable pumpkin (*Cucurbita maxima/moschata*) from Zimbabwe. African Journal of Agricultural Research, 2(12):649-655.

Book: Ochapa, C. O. 1984. Introduction to Tropical Soil Science. Macmillan

Intermediate Agriculture Series. Macmillan Education Ltd, London, UK.

Chapter in a book: Kauffman, C.S. and L.E. Weber. 1990. Grain amaranth. p. 127-139. In: J.

Janick and J.E. Simon (Eds.). Advances in New Crops. Timber Press,

Portland, Oregon, USA.

Proceedings: Chweya, A.J. 1997. Genetic enhancement of indigenous vegetables in

Kenya, p. 90-99. *In*: L. Guarino (Ed.). Proceedings of IPGRI International Workshop on Genetic Resources of Traditional Vegetables in Africa: Conservation and Use. 29th-31st August, 1995, ICRAF Headquarters,

Nairobi, Kenya.

Thesis/dissertation: Wekesa, F.S. 2010. Socio-economic analysis of production and response

of grain amaranth (Amaranthus caudatus L.) to fertilizer application and intercropping with maize or beans in Kisumu West district, Kenya. Master

of Science Thesis, University of Nairobi, Kenya.

8.4.12. Footnotes

Footnotes must be avoided in the main body of the manuscript.

8.5. Parts of a Review Manuscript

Review manuscripts should range from 3,000 to 4,000 words and contain extensive literature citation. Include title page, abstract, key words, introduction, literature review, discussion/application, conclusions and references.

8.6. Other Manuscripts

- Letters and viewpoints: Debates on policy issues relating to JESAR disciplines; personal views and experiences relevant to important policy issues will be considered.
- News and reports: Breakthroughs in JESAR disciplines or matters of concern anywhere in the world will be considered.
- New technologies and products: Evaluation of new products and technologies developed for or relevant to global markets will be considered.
- Announcements: Information on scientific conferences, training programmes, industrial exhibitions, awards of interest to the global scholarly community will be considered.

9. PAGE-PROOFS

Page proofs will normally be sent to the corresponding author through email for correction within a specified timeframe. Failure to comply with the deadline will result in exclusion of the manuscript from publication schedule.

10. SUBMISSION CHECKLIST

All items must be checked and fulfilled in and emailed alongside the manuscript.

11. COPYRIGHT NOTICE

Copyright for articles published in this Journal will be retained by the Journal publisher. Thus, copyright for material accepted for publication will transfer to the publisher of the *Journal of Environmental Sustainability Advancement Research (JESAR)*.

12. PRIVACY STATEMENT

The personal information such as names, telephone and fax numbers, and email addresses entered in the Journal will be used exclusively for the stated purposes and will not be made available for any other purpose or to any other third party.

13. JOURNAL CONTACTS

The main contact is: Editor-in-Chief, Journal of Environmental Sustainability Advancement Research (JESAR), C/O Chuka University, Division of Academic, Research & Student Affairs, P. O. Box 109-60400, Chuka, Kenya

14. PUBLICATION CHARGE

A handling non-refundable fee of Kenya shillings five thousands (KES 5,000) should accompany each accepted manuscript. In return, the corresponding author will receive one free copy of the volume in which the accepted paper appears. The money should be remitted as a banker's cheque or money order in favour of the: Journal of Environmental Sustainability Advancement Research, C/O Chuka University, Division of Academic, Research & Student Affairs, P. O. Box 109-60400, Chuka, Kenya.

15. JOURNAL LAYOUT

The appearance of the Journal shall be as shown in the attachment.

Published by:

CHUKA



Knowledge is Wealth (Sapientia divitia est) Akili ni Mali

Correspondence:

Chuka University, Division of Academic, Research & Student Affairs, P. O. Box 109-60400, Chuka, Kenya Telephone: +254(0)20-2310512, +254-020-2021721 Email: chukauni.jesar@chuka.ac.ke

Website: www.chuka.ac.ke



Chuka University is located near Mt. Kenya in the background

Volume: , Year:

Wants you to tell the world what you are doing in all spheres of research.

For about KES 2,000 (US\$ 20), you can show the world what you are discovering in agricultural, biological, business, educational, health, social and physical, scientific, technological and innovative basic and applied research investigations, among others.

Sent a striking photograph of your work and a cover story to the address below plus the payment. The photograph will grace one of the issues of JESAR.

Editor-in-Chief, Journal of Environmental Sustainability Advancement Research, C/O Chuka University, Division of Academic, Research & Student Affairs, P. O. Box 109-60400, Chuka, Kenya

Telephone: +254(0)20-2310512, +254-020-2021721

Email: chukauni.jesar@chuka.ac.ke

Website: www.chuka.ac.ke

ANNOUNCEMENTS OR ADVERTS

ISSN:

The *Journal of Environmental Sustainability Advancement Research* (*JESAR*) is published by Chuka University, Division of Academic, Research & Student Affairs, P. O. Box 109-60400, Chuka, Kenya, Telephone numbers: +254(0)20-2310512, +254-020-2021721, Email: chukauni.jesar@chuka.ac.ke, Website: www.chuka.ac.ke

The Journal of Environmental Sustainability Advancement Research (JESAR) is a refereed periodical published in December of each year. It is founded on the premise that the environment encompasses all aspects that impact living things. The Journal accepts a wide range of original environmental sustainability studies papers derived from agricultural, biological, business, educational, health, social and physical scientific, technological and innovative basic and applied research works for publication to impact society and humanity progressively for posterity.

Journal of Environmental Sustainability Advancement Research (JESAR) shall be incorporated into the international network of scientific journals and abstracted in Current Contents, Agricola, Biosis, as well as other databases. Thus papers published in JESAR shall be integrated into the world body of scientific and artistic literature.

SUBSCRIPTION

Destination	Institution	Individual	
Kenya	K. Sh. 1,000 (US\$ 10)	K. Sh. 500 (US\$ 5)	
Africa	K. Sh. 1,500 (US\$ 15)	K. Sh. 1,000 (US\$ 10)	
Rest of World	K. Sh. 2,000 (US\$ 20)	K. Sh. 1,500 (US\$ 15)	
All agents	5% discount on all orders 2	5% discount on all orders 25 and above	

The payments should be sent to Chuka University in favour of the Journal of Environmental Sustainability Advancement Research, C/O, Chuka University, Division of Academic, Research & Student Affairs, P. O. Box 109-60400, Chuka, Kenya, Telephone numbers: +254(0)20-2310512, +254-020-2021721, Email: chukauni.jesar@chuka.ac.ke, Website: www.chuka.ac.ke

Initially submitted manuscripts should be emailed to: chukauni.jesar@chuka.ac.ke, attention of Editor-in-Chief, Journal of Environmental Sustainability Advancement Research, C/O Chuka University, Division of Academic, Research & Student Affairs, P. O. Box 109-60400, Chuka, Kenya. The cover letter should include the corresponding author's full address, telephone/fax numbers, and email address. Once received a manuscript number will be emailed to the corresponding author.

Once the manuscript is accepted for publication, the corrected draft should be emailed as one electronic file with the text, tables, and figures. The final corrected manuscript should be submitted as an e-mail attachment: chukauni.jesar@chuka.ac.ke, attention of Editor-in-Chief, Journal of Environmental Sustainability Advancement Research, C/O Chuka University, Division of Academic, Research & Student Affairs, P. O. Box 109-60400, Chuka, Kenya.

EDITORIAL BOARD:

Editor-in-Chief

Prof. Dorcas K. Isutsa, Ph.D., C/O Chuka University, P. O. Box 109-60400, Chuka-Kenya

Managing Editor

C/O Chuka University, P. O. Box 109-60400, Chuka-Kenya

Associate Editors

The following shall be some of the associate editors for the Journal:

Shelmith W. Munyiri, Ph.D.

Moses M. Muraya, Ph.D.

Lemmy M. Muriuki, Ph.D.

Jonathan O. Omolo, Ph.D.

Eric Mwenda G. Elias, Ph.D.

Colomba K. Muriungi, Ph.D.

Stephen K. Wambugu, Ph.D.

Charles O. Ombaka, Ph.D.

Joel Mwangi Gichumbi, Ph.D.

Production Editor & Publishing Manager

C/O Chuka University, P. O. Box 109-60400, Chuka-Kenya

Editorial Advisory Board

Prof. Adipala Ekwamu: Makerere University, Uganda

Prof. Alexander I. Kahi: Egerton University, P. O. Box 536-20115, Egerton, Kenya

Prof. Anne Nangulu: Moi University, P. O. Box 3900, Eldoret, Kenya

Prof. Dorcas K. Isutsa: Chuka University, P. O. Box 109-60400, Chuka, Kenya

Prof. Erastus N. Njoka: Chuka University, P. O. Box 109-60400, Chuka, Kenya

Prof. Francis Wachira: ASARECA, Uganda

Prof. Jackin N. Nanua: Pwani University, P.
O. Box 195, Kilifi, Kenya

Prof. John G. Mwangi: Egerton University, P. O. Box 536-20115, Egerton, Kenya

Prof. Paul Okemo: Kenyatta University, P. O Box 43884-00200, Nairobi, Kenya

Prof. Stanley M. Kagwanja: Chuka University, P. O. Box 109-60400, Chuka, Kenya

Prof. Stephen K. Wambugu, P. O. Box 109-60400, Chuka, Kenya

Dr. Stephen N. Mugo: CYMMIT, Nairobi & Mexico

Consulting reviewers

Senior scholars within and outside Kenya in various fields covered shall act as peer reviewers of scholarly manuscripts submitted to this Journal.

Contents	Volume: Year: Pages
	1

YIELD MAXIMIZATION OF ETHANOL BY METABOLISM OF UNFERMENTED SUBSTRATE IN COCONUT PALM SAP WINE

Okal, E.J.¹, Chimbevo, M.L.*¹, Kahindo, J.¹ and Agoi, L.K.¹

¹Department of Pure and Applied Science, Technical University of Mombasa, P. O. Box 90420-80100, Mombasa ³Department of Biochemistry, Mt. Kenya University, P. O. Box 342-01000, Thika *Correspondence: lennychimbevo@yahoo.com, 0727684282

Abstract

Palm wine (*Mnazi*) tapping is a socio-economic activity among the Mijikenda community at the Kenyan coast. It is prepared for economic, religious and cultural purposes. It contains lots of fermentable compounds. However, not all is fermented to generate ethanol as the end product by the naturally occurring wild yeast. This study determined the level of fermentable compounds, unfermented substrates and ethanol yields of both natural and controlled fermentation. Fresh palm wine (*Mnazi*) samples tapped overnight were collected from Chumani, Rabai and Mtwapa in Kilifi County into sterile bottles and placed in a cool box at below 4°C. The samples were fermented under natural and controlled conditions using *A. niger* and *S. cerevisiae* for six days. Substrate levels before and after fermentation were then quantified. The student's t-test was used to compare differences between fermented substrates, soluble solids, pH and ethanol content in fresh *Mnazi* and natural and controlled fermented *Mnazi*. Fresh *Mnazi* had high percentages of fermented substrates (10.1% sucrose, 2.3% glucose and 0.6% fructose), soluble solids (14.6%) and pH 6.0. Ethanol increased while percentages of unfermented substrates, pH and soluble solids in *Mnazi* decreased after both natural and controlled fermentation. The levels of fermented substrates, total soluble solids and pH differed significantly (*P*<0.05) after both natural and controlled fermentation. Thus controlled fermentation using *A. niger* and *S. cerevisiae* generated higher ethanol levels than natural process and can be simultaneously used in industrial ethanol production from *Mnazi*.

Key words: Fermentation; Fermentable substrates, Ethanol; Palm wine

INTRODUCTION

Palm wine (*Mnazi*) tapping is a common socioeconomic activity among the Mijikenda community at the Kenyan coast (Kadere et al., 2009). The wine is prepared for economic, religious and cultural purposes (Waijeng et al., 1993). It contains lot of fermentable compounds such as sugars, proteins, vitamins, phytochemicals and other organic compounds (Kadere et al., 2004; Eze and Ogan, 1988). However, not all the sugars in the palm sap are fermented to generate ethanol; the end product by the natural occurring wild yeast.

Unlike wine made from grape, the fermentation of palm wine is not controlled, leading to wide variability in the ethanol produced. Further fermentation converts the ethanol into acetic acid, lactic acid and tartaric acid, a transition that makes it to have sour test (Kadere and Kutima, 2012). If the fermentation is allowed to continue further for 24 hours, vinegar is produced and Saccharomyces cerevisiae, Sachioscchromyces probe, Lactobacillus plantunum, Leuconostoc spp. and Leuconostoc mesenteries are responsible for this fermentation (Kadere et al., 2008). Palm wine may also consist of pathogenic bacteria e.g. Serratia, Micrococcus and

Klebsiella; and probiotic bacteria e.g. *Lactobacillus* and *Pediococcus* (Kadere et al., 2008). The theoretical alcohol yields lies in the range of 9-10% with natural fermentation process of the palm wine of about 5%-6% (Kumuthini et al., 1988).

It is therefore clear that most of the sugars in the palms sap are not converted to ethanol, a product which is of great industrial significance. The lower level of ethanol obtained by the traditional method could be associated with the natural process and the microbes involved. The method also accounts for 1.0%-2.0% alcohol loss by injudicious handling (Kadere et al., 2009).

Most of the *Mnazi* prepared in the Kenyan cost is done by small-scale tappers with the intention of making the local brew on a small-scale level (Gachanja et al., 2007), and yet large amount of the sugars in the palm wine remains unfermented. Moreover, the wine goes bad a few days after tapping, thus it cannot be prepared locally on large scale. Furthermore, there are no preservation methods in place, thus a lot of the wine goes to waste.

With the current great demand for ethanol to meet the energy demand of alternative liquid fuel for automobiles and industrial use, production of industrial ethanol from fresh tapped palm sap would be suitable alternative. Mnazi has been associated with irresponsible behaviour and poor health, especially among men and youths in the Kenyan coast (Mwachiro and Gakure 2011; Kadere et al., 2009). Mechanisms to ensure unfermented sugars are utilized to make important products need to be put in place through metabolism of the unfermented substrates using microorganisms such as A. niger and S. cerevisiae in controlled fermentation. This will lead to production of palm sap on large-scale for commercialization activities such as production of industrial ethanol.

Production of other useful products from this important resource will be a major step in curbing the negative effects of *Mnazi* brewers. This will enhance economic growth and minimize the social and health problems associated with excessive *Mnazi* drinking. The present study aimed at determining the level of total sugars, solid content of fresh palm sap, quantity of the unfermented substrates and ethanol yields of both natural and controlled fermentation.

MATERIALS AND METHODS Sample Collection and Storage

Fresh palm wine (*Mnazi*) samples tapped overnight were collected from Chumani, Rabai and Mtwapa (Kilifi County) and placed in a cool box at below 4°C to prevent natural fermentation by the naturally occurring yeasts and bacteria. It was transported to the laboratory of Pure and Applied Science Department at the Technical University of Mombasa and stored below 4°C to prevent fermentation.

Fermentation of the Palm Sap

In natural fermentation, samples of fresh palm wine obtained from tappers were fermented under natural conditions for six days. No chemicals or substances were added into the samples. Ethanol content, pH, sucrose and soluble solid content were quantified after fermentation. In *controlled fermentation*, strains of *S. cerevisiae* and *A. niger* were obtained from the Microbiology Laboratory in the Department of Pure and Applied Sciences of the Technical University of Mombasa. The organisms were maintained on Potato Dextrose Agar slants at 37°C. The sap was pasteurized by boiling for 15 minutes in boiling water bath and allowed to cool before inoculation with a 5 ml of *S. cerevisiae* and

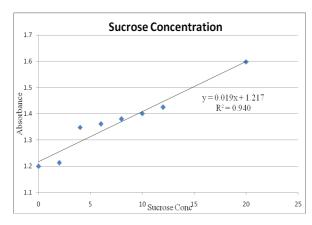
A. niger. Fermentation processes were performed in 250 ml flasks where each fermentation media was inoculated with A. niger and incubated at 37°C for 3 days. The S. cerevisiae was added in the fermenting broth and fermentation continued for 4 days. The pH of the medium was adjusted to 5.5 for each experiment using normal HCl or NaOH. Inorganic salts 0.5 g/L NH₄Cl, 0.2 g/L, MgSO₄ and 0.5 g/L KH₂PO₄ were added to serve as sources of nitrogen, magnesium and phosphorus, respectively. The flasks were made air-tight using a paraffin paper to maintain anaerobic conditions and incubation was done for six days.

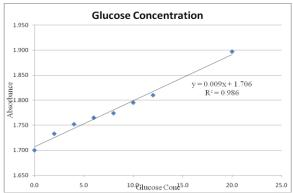
Quantification of Substrate Levels Before and After Fermentation

Total content of sucrose, glucose, and fructose in both fresh and fermented samples was determined using modified dinitrosalicylic (DNS) method as described by Wilson and Walker (2000). A 5 ml aliquot of both fresh sap and fermented wine was centrifuged for 10 minutes. Dinitrosalicylic (3 ml) was added to 3 ml of sucrose, glucose and fructose in capped test tubes, heated at 90°C to develop red brown colour. Rochelle salt (potassium sodium tartarate) solution (1 ml of 40%) was added to stabilize the colour. After cooling at room temperature in a cold water bath, absorbance of the sugars was read from a spectrophotometer (Digital Model) at 340 nm (sucrose), 590 nm (glucose) and 490 nm (fructose) and standard curve used to calculate the unknown concentrations. Ethanol level in both fresh sap and fermented sap was determined using spectrophotometric method as described by AOAC (2000). Mnazi test samples (3 ml) and 2 ml of 0.1447 M K₂Cr₂O₇ in the presence of 6 ml H₂SO₄ solution were allowed to react in test tube for 30 minutes. Absorbance was measured at 560 nm and standard curve was used to calculate the unknown concentrations. The total amount of soluble solids in the palm sap was determined using a refractometer. Mass of 100 ml of each sample was measured on a scale and density was recorded using a hydrometer.

Data Analysis

Data was subjected to analysis of variance using statistical software (Digital Edition) and Microsoft Excel. T-test with P=5% was used to compare differences between the recorded means of ethanol content. The standard solutions prepared were used to obtain regression graphs for calculating the unknown concentrations in test solutions.

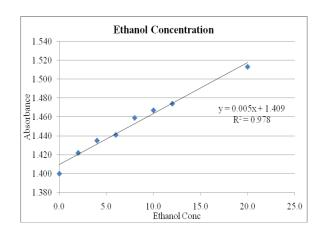


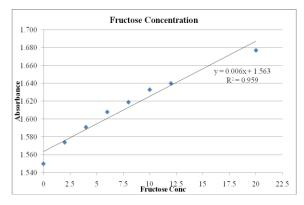


RESULTS

Analysis of Substrates in Fresh Palm Sap Samples

The highest concentration of ethanol was 2.8%, with the lowest concentration of 2.2% in a sample from Rabai. Sucrose was the main sugar in palm sap. Rabai sample had the highest sucrose content (10.09%), while Mtwapa had the lowest content of sucrose (9.28%). Fresh sap had low levels of glucose compared to sucrose (Table 1). Samples from





Mtwapa had highest glucose content of 2.2%, while Chumani had lowest of 1.9%. Fructose levels were very low in fresh *Mnazi* compared to the other sugars with the highest recorded in Mtwapa (1.2%), while the lowest (0.61%) in Rabai samples. Soluble solids were the highest components, with Mtwapa fresh sap having lowest level (13.28%), while Rabai having highest content (14.63%) (Table 1).

Table 1. Percentage concentration± SEM of substrates in fresh palm sap

			<u>1</u> <u>1</u>		
Sample	Ethanol	Sucrose	Glucose	Fructose	Soluble solids
C1	2.80 ± 0.12	9.0807 ± 0.12	1.93±0.132	1.067±0.067	14.307±0.098
C2	2.53 ± 0.13	9.5967 ± 0.22	2.07 ± 0.075	1.343 ± 0.346	14.023 ± 0.054
R1	2.20 ± 0.12	10.087 ± 0.10	2.04 ± 0.0367	0.61 ± 0.148	13.58±0.197
R2	2.60 ± 0.12	9.46 ± 0.27	2.18 ± 0.0367	0.943 ± 0.057	14.627 ± 0.056
M1	2.27 ± 0.067	9.28 ± 0.21	2.00 ± 0.168	0.78 ± 0.147	13.28 ± 0.074
M2	2.47 ± 0.134	9.913 ± 0.037	2.29 ± 0.132	1.23 ± 0.243	14.457 ± 0.046

SEM = Standard Error of the Mean; C = Chumani, R = Rabai, M = Mtwapa, 1 = First sample, 2 = Second sample

Analysis of Substrates in Controlled Fermentation

After 6 days under controlled fermentation conditions ethanol level increased in the palm sap. Controlled fermentation generated higher ethanol level than the natural fermentation with the highest level (6.13%) from Rabai sample (Table 2), while the lowest value obtained was 5.67%. Sucrose concentration in the

fermented samples was low since it had been utilized by microorganisms in the fermentation process. The concentration of glucose and fructose was below 1% after both controlled and natural fermentations (Tables 2 and 3).

Table 2: Percentage concentration ± SEM of substrates in palm sap after controlled fermentation

Sample	Ethanol	Sucrose	Glucose	Fructose	Soluble Solid	PH
C1	5.8±0.23	2.067 ± 0.1345	0.587 ± 0.032	0.327 ± 0.043	4.127±0.25	3.99
C2	5.73 ± 0.067	1.87 ± 0.24	0.48 ± 0.02	0.23 ± 0.049	4.717±0.055	3.76
R1	6.13±0.134	1.47 ± 0.35	0.513±0.067	0.387 ± 0.059	5.06±0.061	4.12
R2	5.93±0.241	1.867 ± 0.067	0.557 ± 0.067	0.423 ± 0.059	4.913±0.464	3.97
M1	5.8 ± 0.177	1.667 ± 0.35	0.48 ± 0.052	0.353 ± 0.077	5.237±0.35	4.12
M2	5.67 ± 0.35	1.667 ± 0.24	0.62 ± 0.064	0.387 ± 0.069	5.29 ± 0.25	4.35

SEM = Standard Error of the Mean; C = Chumani, R = Rabai, M = Mtwapa

Analysis of Substrates in Natural Fermentation

After 6 days of natural fermentation, the highest level of ethanol obtained was 5.6%, while the lowest concentration was 4.87% (Table 3). Most naturally fermented samples had higher glucose and fructose

content than the controlled fermentation. The highest concentration of sucrose was in the sample fermented naturally (2.47%), while the lowest was in the sample under controlled fermentation (Table 3).

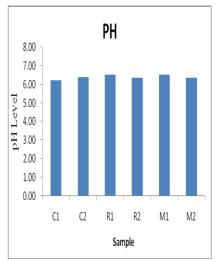
Table 3: Percentage concentration ± SEM of substrates in palm sap after natural fermentation

Sample	Ethanol	Sucrose	Glucose	Fructose	Solid	PH
C1	4.87±0.291	2.47 ± 0.07	0.44 ± 0.029	0.38±0.059	5.323±0.091	2.98
C2	5.13±0.177	1.800 ± 0.18	0.49 ± 0.029	0.38 ± 0.041	5.007 ± 0.45	3.27
R1	5.21±0.116	2.27 ± 0.291	0.47 ± 0.04	0.223 ± 0.017	6.83±0.203	3.08
R2	5.63±0.241	2.13 ± 0.241	0.60 ± 0.041	0.3 ± 0.017	5.883 ± 0.281	3.15
M1	5.33±0.116	2.07 ± 0.35	0.60 ± 0.077	0.41 ± 0.076	4.877 ± 0.25	3.03
M2	4.93±0.177	2.00 ± 0.24	0.58 ± 0.072	0.223 ± 0.088	6.15 ± 0.48	3.30

SEM = Standard Error of the Mean; C = Chumani, R = Rabai, M = Mtwapa

For the fresh palm sap, the lowest pH was 6.24 in samples from Chumani, while the highest 6.53 was for samples from Mtwapa (Figure 1). The pH of palm sap drastically decreased during both controlled and natural fermentation processes. The highest pH level was recorded in naturally fermented samples after the six days. Putting into consideration that sodium

hydroxide and other compounds were added in samples for controlled fermentation, the highest pH was 4.35. At 95% confidence, level of sucrose, glucose, fructose, total soluble solids and pH differed significantly (P<0.05) between fresh Mnazi samples, after both natural and controlled fermentation.



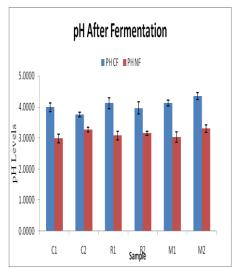


Figure 1: The pH of palm sap wine (Mnazi) before and after both natural and controlled fermentation

DISCUSSION

Fresh *Mnazi* contained ethanol in the range of 2.0-3.0%. Presence of ethanol in the fresh sap could have been contributed by the natural microflora of palm trees (Kalaiyarasi et al., 2013; Kadere et al., 2008), microorganisms in tapping implements the long period of tapping that was carried out overnight, or during storage period (Kadere, 2004). Samples fermented by *A. niger* and *S. cerevisiae* yielded higher ethanol than naturally fermented samples. Lower ethanol obtained from samples fermented naturally could have been due to lactic acid fermentation or acetification by the microbes in the sap (Kadere and Kutima, 2012), which further resulted in lower pH.

Sucrose was recorded as the highest soluble solid in all fresh sap collected. Thus, it was the main sugar utilized in fermentation process in all samples. Consequently after fermentation, the samples had very low levels of sucrose. Most samples fermented under controlled conditions had the lowest sucrose levels. This is because conditions employed promoted optimum metabolism of sucrose into ethanol by *A. niger* and *S. cerevisiae*. On the other hand, the higher sucrose level in naturally fermented samples could have been due to harsh conditions that hindered sucrose metabolism. Harsh conditions might have been caused by acidic pH resulting from acetic and lactic acid fermentation in the sample media (Kadere and Kutima, 2012).

Glucose and Fructose levels were very low in fresh Mnazi. The two are sugar molecules readily used up by microbial enzymes in the broth media, and therefore their concentrations were low. Similarly, after fermentation fructose and glucose levels were very low and almost negligible. From observation made on fresh Mnazi, soluble solids contributed to the high turbidity, sweet fermentative smell and sweet taste. The turbidity of palm sap greatly depends on its protein content and the polyphenolic compounds (Balange, 2009). Soluble solids were the main component of Mnazi that was used in fermentation. It is worth noting that of the soluble solids, some were fermentable, while others were unfermentable. The lower soluble solids content in samples fermented by A. niger and S. cerevisiae was because saccharification was enhanced by the A. niger. It produces enzymes involved in substrate breakdown to yield fermentable molecules that are easily fermented by S. cerevisiae.

Similar microorganisms in naturally fermented sap could have been out-competed by other microbes in the sample broth. In addition, if similar microbes involved in saccharification were present in naturally fermented sap the species might have been different and inefficient. Other soluble solids content apart from sucrose, glucose and fructose that could have contributed to the total soluble solids are xylose, raffinose, celliobose, mannose, rhamnose, trehalose and dextrose (Eze and Ogan, 1988; Okafor, 1978).

Microorganisms, mainly lactic acid bacteria produce organic acids; e.g. lactic acid that increase the total acidity and decrease pH (Kadere and Kutima, 2012). The pH levels in fresh palm sap wine samples were above 6.0. Fermentation in all samples caused a decrease in pH. Naturally fermented samples had a lower pH than samples fermented under controlled conditions. The lower pH in naturally fermented media could have been due to acids generated from acetic and lactic acid fermentation. On the other hand, controlled fermentation had slightly higher pH due to addition of NaOH and MgSO₄.

CONCLUSION

From results obtained, controlled fermentation generated higher ethanol levels than natural process. Larger amounts of soluble solids were used up in controlled method than in the natural process, thus saccharification was accomplished. Most of the sugar substrates were utilized in the controlled process. thus their levels were minimal when measured in samples after fermentation. Lactic and acetic acid fermentations appear to be one of the causes of pH decrease in the natural process. The ethanol yields were greatly affected by substrate contents and pH levels. Therefore. in saccharification unfermentable sugars in Mnazi, microbes and fermentation conditions employed are critical factors to consider in obtaining higher ethanol yields. Aspergillus niger can thus be utilized in metabolism of unfermentable substrates in palm wine to maximize industrial ethanol production. Pure ethanol for industrial use can then be recovered from Mnazi through distillation.

RECOMMENDATION

From findings of this study, *A. niger* and *S. cerevisiae* can be simultaneously used in industrial ethanol production from *Mnazi*. Further research should be done on these two microbes and their genomes improved to enable them carry out ethanol fermentation in *Mnazi* at higher levels. This can be achieved through genetically improving the fermentative microbe's ability to metabolize unfermentable substrates and tolerance to ethanol. Production of alternative commercial products such as industrial ethanol, acetic acid, lactic acid or other significant chemicals from palm wine during the

fermentation process should also be promoted. Furthermore, tappers should be educated on importance of using clean implements in handling of *Mnazi* since it affects ethanol yields.

ACKNOWLEDGEMENTS

The Department of Pure and Applied Sciences, Technical University Mombasa (TUM) is highly indebted to the funding on this study. We thank the general community of Kilifi County for their cooperation in the field during sample (Palm sap wine) collection period.

REFERENCES

- AOAC. 2000. Official Methods of Analysis, 17th Edition. Association of Official Analytical Chemists. Washington D.C.
- Balange, A. and Benjakul, S. 2009. Effect of oxidized tannic acid on the gel properties of markerel (Rastrelliger kanagurta) mince and surime prepared by different washing processes. Food Hydrocolloids, 23:1693-1701
- Eze, M.O. and Ogan A.U. 1988. Sugars of the unfermented sap and the wine from oil palm (*Elaeis guineensis*) tree. Plant Food and Human Nutrition 38:121-128.
- Gachanja, G., Odhiambo, Z. and Musinga, M. 2007. *The Coconut Sub-sector in Kenya; Baseline Survey Report*. ABD-DANIDA/CDA
- Kadere, T.T., Oniango, R.K. Kutima, P.M. and Njoroge, S.M. 2009. Production, marketing, and economic importance of *Mnazi* and other coconut-based products in Kenya. Research Journal Agriculture and Biosciences, 5(5):815– 822.
- Kadere, T.T. and Kutima, P.M. 2012. Isolation and identification of lactic acid and bacteria in coconut Toddy (*Mnazi*) 2(2):807-819.
- Kadere, T.T., Kutima, P.M., Miyamoto, T., Oniang`o, R.K. and Njoroge, S.M. 2008. Isolation and identification of the genera

- acetobacter and gluconobacter in coconut Toddy (*Mnazi*). African Journal of Biotechnology, 7(16):2963-2971.
- Kadere, T.T., R.K. Oniang'o, P.M. Kutima and S.N. Muhoho. 2004. Traditional tapping and distillation methods of *Mnazi* as practised in the coastal region of Kenya. African Journal of Food, Agriculture, Nutrition and Development, 4(1):1-16.
- Kalaiyarasi, K., Sangeetha, K. and Rajarajan, S. 2013. A comparative study on the microbial flora of the fresh sap from cut inflorescence and fermented sap (Toddy) of *Borrassus flabellifer* Linn (Palmyrah tree) and of *Cocos nucifera* Linn (Coconut tree) to identify the microbial fermenters. International Journal of Research in Pure and Applied Microbiology, 3(3):43-47.
- Kumuthini, R., Chrystopher, B. and Theivendirarajah, K. 1988. Palmyrah palm wine II: Improvements in alcohol production, Journal of National Science Council of Sri Lanka, 16:147-157.
- Mwachiro, E.C. and Gakure, R.W. 2011. Factors affecting the coconut industry from benefitting the indigenous communities of Kilifi District, Kenya. International Journal of Humanities and Social Sciences 1:20-25.
- Okafor, N. 1975. Microbiology of Nigerian palm wine with particular reference to bacteria. Journal of Applied Bacteriology, 38:81-88.
- Waijeng, H. 1993. The coconut palm tree in the coast province of Kenya: Tree of life and bone of contention, Ph.D Thesis, Netherlands.
- Wilson, K. and Walker, L. 2000. *Practical Biochemistry: Principles and Technique*. Cambrige University Press. Cambrige, UK.

MANUSCRIPT SUBSCRIPTION/ORDER FORM

RATES (Tick as appropriate)

Destination	Institution	Individual
Kenya	K. Sh. 1,000 (US\$ 10)	K. Sh. 500 (US\$ 5)
Africa	K. Sh. 1,500 (US\$ 15)	K. Sh. 1,000 (US\$ 10)
Rest of World	K. Sh. 2,000 (US\$ 20)	K. Sh. 1,500 (US\$ 15)
All agents	5% discount on all orders 25	and above

The payments should be sent to Chuka University in favour of the Journal of Environmental Sustainability Advancement Research, C/O Chuka University, Division of Academic, Research & Student Affairs, P. O. Box 109-60400, Chuka, Kenya, Telephone numbers: +254(0)20-2310512, +254-020-2021721, Email: chukauni.jesar@chuka.ac.ke, Website: www.chuka.ac.ke

I would like to subscribe/buy the Journal of En	vironmental Su	stainability
Advancement Research at a rate of KES/US\$.	(Institu	tional/Individual)
I enclose my payment of KES/US\$	for	Volumes.
Name:		
Address:		
Email:		
Signature:		
Data		

AUTHOR/REVIEWER GUIDELINES

Scope of Articles

Ideas contained in the papers reflect opinions of authors and not of Chuka University, Journal Editors, or the Advisory Board. As an editorial policy, original unpublished full papers (2000 to 6000 words) in all disciplines related to environmental sustainability advancement through agricultural, biological, business, educational, health, social and physical, scientific, technological and innovative, basic and applied research works that generate new knowledge to advance University teaching and research, as well as stimulate intellectual, economic, cultural, scientific and technological advancement, will be considered for publication in this Journal.

Language of Publication

The Journal publishes papers in UK English only. Use of complex jargon must be avoided.

Format of Manuscripts

Manuscripts should be typewritten on one side of plain white A-4 paper, double-spaced, with 2.5 cm margins, left and right justification, one space between paragraphs, and no tab at the beginning of each paragraph. The abstract should appear in one column, whereas the rest of the text should be set in two columns per page. The font type should be Times New Roman and font size should be 12 for the main body text throughout the manuscript. Font size may be slightly reduced in Figures, Illustrations and Tables. Complex mathematical equations must be handwritten for clarity in typesetting.

Parts of a Research Manuscript

Research manuscripts should preferably range from 2,000 to 6,000 words. Pages should be centrally numbered at the bottom. Each manuscript should contain the following parts:

- Title page
- Abstract
- Introduction
- Materials and Methods
- Results and Discussion, with supportive Tables, Figures/Illustrations, where applicable
- Conclusions and Recommendations
- References

Title Page

The title page should bear the title of the manuscript, followed by authors' names and addresses. The title should be succinct, descriptive of the research reported and not exceed fifteen (15) words. The corresponding author should be indicated with a note.

Abstract

Each research article must have an abstract that is a non-critical informative digest of the contents, conclusions and recommendations of the article. Each manuscript should have an

abstract written in a single paragraph of 300 words maximum. Below the abstract, indicate keywords of up to eight for indexing purposes.

Introduction

The introduction should indicate the importance, define the problem, state the hypotheses and objectives, and give a brief survey of the relevant literature. It should follow the abstract after skipping only one space.

Materials and Methods

This section describes the methodology employed to conduct the research and hence it should clearly describe in prose format, not list, the individuals/items/materials used, their sources, conditions, research design, steps or procedures followed in experimentation to enable others adopt or double-check findings.

Results and Discussion

Results support or reject the hypotheses, or answer the questions stated in the introduction. The discussion section interprets the data and draws conclusions, inferences and recommendations for adoption and further research.

Tables

Tables should be used to present material not included in the text or Figures. Tables should be inserted in the text near where they are first mentioned. Tables should be numbered using Arabic numerals (e.g. Table 1) and given specific titles at the top. Tables should not be enclosed in grid lines, but should be given the top, bottom and subheading borders only. Example:

Table 1. Effect of tomato varieties on fecundity and longevity of Tetranychus evansi

Tuble 1. Effect of comments of feedback and longevity of feedback cranss			
Variety	Fecundity (average eggs laid per female)	Average longevity (days)	
Cal J	32.0 ^b	7.5 ^b	
Onyx	23.0°	7.2^{b}	
Roma	23.9°	6.7 ^b	
Riogrande	48.6^{a}	8.2 ^b	
Money Maker	52.4 ^a	12.8 ^a	
Eden F1	31.3 ^b	7.6 ^b	
Anna	33.2 ^b	7.4 ^b	
Wild type	9.1d	4.8°	
Mean	31.94	7.78	
SE	1.48	0.34	
CV (%)	19.03	13.8	

Means within a column followed by the same letter are not significantly different according to Tukey HSD test, P = 0.05. SE = Standard Error. CV = Coefficient of Variation

Figures

Figures must be cited in the text in numerical order and present material that is not included in the text or tables. Figures should be inserted in the text near where they are first mentioned. Figures should be numbered in Arabic numerals e.g. (Figure 1) and carry specific titles at the bottom. Lettering on the Figures must be sharp, large and dark enough to withstand reduction down to by 50%. Legends to Figures should be included in the Figure, giving sufficient data to make the Figure comprehendible without reference to the text.

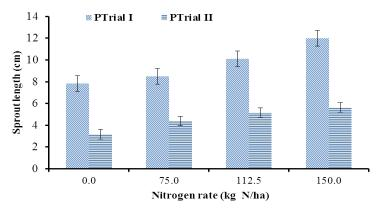


Figure 2: Effect of nitrogen rate on seed potato sprout length at 90 DAS

8.4.8. Illustrations

Illustrations should be in black and white. If colour is necessary, the cost of re-production will be charged to the author(s). Pictures intended to grace the Journal cover must be in colour and submitted as a soft jpeg digital copy and a sharp print. An appropriate scale bar on the Illustration should be used to indicate magnification. Example:





Pate 1. Tomato plants grown in two types of soil: treated with 8% Lippia + 8% Ocimum showing clean healthy roots (A), and not treated (control) showing galls (B).

Units

Units of measure should be metric Standard International (SI) and clearly indicated in the main text, Tables and Figures. Example: kilogramme (kg), metre (m), litre (L), tonne (t), hectare (ha).

Abbreviations

Only standard abbreviations should be used; unusual ones should be given initially in full spelling out followed by the abbreviation in parentheses; thereafter abbreviated.

References

- Only articles or books that have been published or are accepted for publication may be listed in references. Papers presented at conferences or symposia may be listed only if proceedings are published. Unpublished and personal communication material should not be used.
- References must be cited in the text by author and date; e.g. Mukami (1983), Kirumba and Mbogo (2000), or Onyonka et al. (2005) [in case of more than two authors].
- In alphabetised references, journal names should be spelt out and references listed as follows:

Journal articles:

-Ekesa, B.N. 2009. Agricultural biodiversity for food and nutrient security: The Kenyan perspective. International Journal of Biodiversity and Conservation, 1(7):208-214.

-Siddiqui, Z.A. and Akhtar, M.S. 2007. Biocontrol of chickpea root-rot disease complex with phosphate-solubilising microorganisms. Journal of Plant Pathology, 89(1): 67-77.

-Oswell, F.N., Rufaro, M.M., Susan, K. and Arnold, B.M. 2007. Indigenous knowledge of the traditional vegetable pumpkin (*Cucurbita maxima/moschata*) from Zimbabwe. African Journal of Agricultural Research, 2(12):649-655.

Book:

Ochapa, C. O. 1984. *Introduction to Tropical Soil Science*. Macmillan Intermediate Agriculture Series. Macmillan Education Ltd, London, UK.

Chapter in a book:

Kauffman, C.S. and L.E. Weber. 1990. Grain amaranth. p. 127-139. *In*: J. Janick and J.E. Simon (Eds.). *Advances in New Crops*. Timber Press, Portland, Oregon, USA.

Proceedings:

Chweya, A.J. 1997. Genetic enhancement of indigenous vegetables in Kenya, p. 90-99. *In*: L. Guarino (Ed.). Proceedings of IPGRI International Workshop on Genetic Resources of Traditional Vegetables in Africa: Conservation and Use. 29th-31st August, 1995, ICRAF Headquarters, Nairobi, Kenya.

Thesis/dissertation:

Wekesa, F.S. 2010. Socio-economic analysis of production and response of grain amaranth (*Amaranthus caudatus* L.) to fertilizer application and intercropping with maize or beans in Kisumu West district, Kenya. Master of Science Thesis, University of Nairobi, Kenya.

Footnotes

Footnotes must be avoided in the main body of the manuscript.

Parts of a Review Manuscript

Review manuscripts should range from 3,000 to 4,000 words and contain extensive literature citation. Include title page, abstract, key words, introduction, literature review, discussion/application, conclusions and references.

Other Manuscripts

- Letters and viewpoints: Debates on policy issues relating to JESAR disciplines; personal views and experiences relevant to important policy issues will be considered.
- News and reports: Breakthroughs in JESAR disciplines or matters of concern anywhere in the world will be considered.
- New technologies and products: Evaluation of new products and technologies developed for or relevant to global markets will be considered.

• Announcements: Information on scientific conferences, training programmes, industrial exhibitions, awards of interest to the global scholarly community will be considered.

PAGE-PROOFS

Page proofs will normally be sent to the corresponding author through email for correction within a specified timeframe. Failure to comply with the deadline will result in exclusion of the manuscript from publication schedule.

SUBMISSION CHECKLIST

All items must be checked and fulfilled in and emailed alongside the manuscript.

COPYRIGHT NOTICE

Copyright for articles published in this Journal will be retained by the Journal publisher. Thus, copyright for material accepted for publication will transfer to the publisher of the *Journal of Environmental Sustainability Advancement Research (JESAR)*.

PRIVACY STATEMENT

The personal information such as names, telephone and fax numbers, and email addresses entered in the Journal will be used exclusively for the stated purposes and will not be made available for any other purpose or to any other third party.

JOURNAL CONTACTS

The main contact is: Editor-in-Chief, Journal of Environmental Sustainability Advancement Research (JESAR), C/O Chuka University, Division of Academic, Research & Student Affairs, P. O. Box 109-60400, Chuka, Kenya

MANUSCRIPT PROCESSING FEE

A processing non-refundable fee of Kenya shillings five thousands (KES 5,000) should accompany each accepted manuscript. In return, the corresponding author will receive one free copy of the volume in which the accepted paper appears. The money should be remitted as a banker's cheque or money order in favour of the: Journal of Environmental Sustainability Advancement Research, C/o, Chuka University, Division of Academic, Research & Student Affairs, P. O. Box 109-60400, Chuka, Kenya.

AUTHOR CHECKLIST

Authors submitting manuscripts for publication should use the checklist shown below to ensure that their manuscript is in the correct format and to facilitate processing and publication

Tick	Item
	One soft copy emailed to Editor-In-Chief; one copy kept in hard and soft copy form
	Manuscript pages are numbered throughout
	The title page with the title of the manuscript, followed by authors' names, addresses, and
	contacts of corresponding author are clearly indicated
	Abstract with key words is provided
	Citations in text conforms to specifications in author guidelines
	References in text and in reference list correspond exactly
	Journal titles are given in full
	First and last pages of references are quoted, except in the case of an abstract
	Tables and figures are placed on separate pages following list of references
	All magnifications of figures are indicated by scale bars
	Metric standard international units are used
	Manuscript processing fee payment cheque or money order slip is enclosed

Knowledge is Wealth (Sapientia divitia est) Akili ni Mali

Journal of Environmental Sustainability Advancement Research (JESAR), C/O Chuka University, Division of Academic, Research & Student Affairs, P. O. Box 109-60400, Chuka, Kenya, Telephone: +254(0)20-2310512, +254-020-2021721, Email: chukauni.jesar@chuka.ac.ke, Website: www.chuka.ac.ke

,	- · · · · · · · · · · · · · · · · · · ·
REF.	DATE:
TO:	

RE: REVIEW OF A MANUSCRIPT

The Journal of Environmental Sustainability Advancement Research encourages publication of findings of various researches conducted by scholars to facilitate sharing and dissemination of knowledge. Manuscripts submitted are being considered for publication in the Journal of Environmental Sustainability Advancement Research. The manuscripts considered are of a wide range in regard to environmental sustainability studies derived from agricultural, biological, business, educational, health, social and physical scientific, technological and innovative basic and applied research works that impact society and humanity progressively for posterity.

I hereby kindly request you to review the attached manuscript, in accordance with the following criteria and guidelines:

and guidennes.							
QUESTION		TICK AS APPROPRIATE					
1. Write the title of the paper here:							
2. Is the content of this manuscript is original		YES		NO			
3. Do	pes this paper address any of the subject areas	YES		NO			
listed above?							
4. Rate the length of this paper		TOO LONG	TOO SHORT	JUST RIGHT			
Ideal length is 10 single-spaced pages							
5. You recommend it be:							
a	Published as it is						
b	Published subject to MAJOR corrections						
c	Published subject to MINOR corrections						
d	Rejected						

6. Write corrections you would wish the authors to effect to improve the paper on a continuation sheet and attach, or on the manuscript.

Thank you very much for your assistance.

Editor, JESAR

BACK COVER

Journal of Environmental Sustainability Advancement Research					
Contents	Volume: Year: Pages				
Journal of Environmental Sustainability Advancement Research (JESAR) C/O Chuka University, Division of Academic, Research & Student Affairs					
P. O. Box 109-60400, Chuka, Kenya					
Telephone: +254(0)20-2310512, +254-020-202172 Email: chukauni.jesar@chuka.ac.ke	21				
Website: www.chuka.ac.ke					